BLOCK 1 ASSESSMENT



NAME:

DATE:

MODULE 1

1 ((04)) Read and listen to the conversation and circle the correct form

/ 08

of the verb to complete the reported speech sentences.

Ana: Hi, guys!

Pete: Hi, Ana! Did you bring the poster?

Ana: The poster? Do you mean the poster for the cake stand? Was it for today?

Jessy: Ana, it IS for today. Mr. García said yesterday that we had to bring the posters today. He told us, "Have everything ready for tomorrow," and that was yesterday, Ana. Then, I asked you if you could finish the poster at home and you said, "Yes, Jessy. Don't worry, I'll finish it." Right, Pete?

Pete: Err... well...

Ana: Hmmm... that's not what I understood. I'm very sorry... I thought that we had to bring the poster tomorrow morning for the school festival. And, when you asked me if I could finish it, I didn't

understand I had to bring it today. Besides, the festival is tomorrow, right?

Jessy: But that's not the point...

Pete: Girls, girls... let's try to fix this, okay?

GROUP:

Jessy: Right. What do you suggest?

Pete: Mr. García said that everything had to be ready at four. However, he also told us that if we needed more time to finish the posters or other materials for our stand, we could use our lunch break. What if we do that?

Jessy: Okay! Good idea! Ana, you can design the new poster. We can add drawings or some magazines cutouts and then show it to Mr. García together with the rest of the materials for the stand at four. Is that okav?

Ana: Sure! Let's do it!

1 Pete asked Ana if she bring / had brought the poster.

- 2 Mr. Garcia said that students had / have to bring the posters today.
- 3 He also said that students needed to had / have everything ready for tomorrow.
- 4 Jessy asked Ana if she *could / has* finish the poster.
- 5 Ana thought that she had to / didn't have to bring the poster on the festival's day.
- 6 Pete said that they would / didn't fix the problem.
- 7 Pete suggested that they will / could design a new poster.
- 8 Jessy suggested to *add* / *added* drawings and magazine cutouts.

2 Read the conversation and answer the questions.

Nicole: Hey Andrea, come here please! I have something important to tell you!	Nicole: Something funny happened to me yesterday here at school.
Andrea: Ok Nicole but please hurry up, we only have	Andrea: Something funny at school? No way!
a 10 minutes break.	Nicole: Yes, something that got me by surprise.
Nicole: Guess what happened to me yesterday?	Andrea: Come on Nicole, tell me!
Andrea: What happened to you?	Nicole: Ok. I was coming back from my break time and I saw a letter on my seat.



/ 08

1

 Andrea: Really! And what did you do? Nicole: Well, I just took it home and read it there. It was a lovely letter! Andrea: What did it say? 1 Where are the speakers?	
5 What did it say?	
6 Who was it from?	
7 How was the experience?8 How do you think Nicole feels?	
 B: Well, I was finishing the school project when I heard a loud noise. It was scary! B: I couldn't go to the movies last night. A: Really? And what did you do? A: Oh, I see! That was weird! B: Well, something weird happened to me last night. A: I'm sorry but I didn't catch what you said. B: No, but they didn't let me go out after that. A: Something weird? What do you mean? 	 B: You can't imagine! A: What was it? A: Did your parents call the police? B: I told my parents and they looked around the house, but everything was in order. A: Hi Alex how was the movies? A: Why? B: Oh, OK! I just said something weird happened to me last night. B: Yes, it was something that scared me a lot.
4 Match the phrases to what they express.	/04
1 I'm sorry but I didn't catch what you said.	a Ask for clarification.
2 What do you mean?	b Ask to repeat something.
3 Really?	c Express agreement.
4 Oh, I see!	d Express surprise.
	interpret general sense, I can describe ideas, and some details. unexpected events.



BLOCK 1 ASSESSMENT



NAME:

DATE: GROUP:

MODULE 2

1 Read the story and answer the questions.

he Canterville Ghost written by the great Oscar Wilde, is a story about an American family that moved to a castle haunted by the ghost of a dead English nobleman, who killed his wife and then was starved to death by his wife's brothers. The story begins when Hiram B. Otis, and his family moved into Canterville Chase, an English country house, despite warnings that the house was haunted.

The Otis family includes Mr. and Mrs. Otis, their eldest son Washington, their daughter Virginia, and the Otis twins. When the ghost makes his first appearance, Mr. Otis promptly gets out of bed and offers the ghost to oil his chains. Angrily the ghost throws the bottle and runs into the corridor. The Otis twins throw pillows on him and the ghost goes away. Despite the ghost's efforts to scare the Otis, the family refuses to be frightened, and Sir Simon, the ghost, feels helpless, humiliated, depressed, and weak. He talks to Virginia, the Otis's beautiful fifteen-year-old daughter. Virginia is different from everyone else in the family, and Sir Simon recognizes this. He tells her that he has not slept in three hundred years and wants desperately to do so. The ghost reveals to Virginia the tragic tale of his wife, Lady Eleanor de Canterville.

Unlike the rest of her family, Virginia takes the ghost seriously. Sir Simon de Canterville says that she must weep for him, because he has no tears; she must pray for him, because he has no faith; and then she must accompany him to the Garden of Death and beg for death upon Sir Simon. She weeps for him and prays for him, and she goes with Sir Simon to the Garden of Death. Then she reappears at midnight, carrying jewels and news that Sir Simon has passed on to the next world and stops haunting the house.

1	What is the title of the story?
2	Who is the story's author?
	Who are the characters?
	What is the story's setting?
	What is the problem?
6	What are the three main events?
7	What is the resolution?



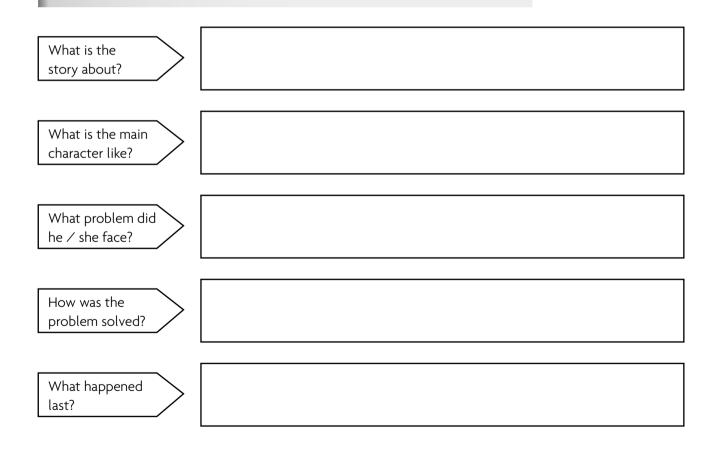
___/ 14

2 Read the story and complete the organizer.

he novella *Dr. Jekyll and Mr. Hyde* was written by Robert Louis Stevenson and published in 1886. The full title of the work is *The Strange Case of Dr. Jekyll and Mr. Hyde*. It is a portrayal about human nature. Dr. Jekyll is a kind and intelligent scientist who believes that man has both good and evil sides and in order to prove his theory, he locks himself into his laboratory to develop a potion that separates good and evil aspects of his personality for scientific study.

Dr. Jekyll changes into his evil self, Edward Hyde, at night. During the day he changes back into Dr. Jekyll. Jekyll tries to control his alter ego, Hyde, and for a while, Jekyll has the power. Eventually, Jekyll turns into Hyde without wishing to, with terrible consequences. This evil alter ego commits horrible crimes in London at night. He first attacks a young girl's leg and, a year later, he murdered a well-respected man, Carew. The murder weapon is Dr. Jekyll's walking cane. An eyewitness suffers severe distress and cannot believe the brutality of Hyde's attack. Mr. Hyde had no remorse about his evil actions and doesn't take responsibility for them.

Finally, two men, Mr. Poole and Mr. Utterson break into Jekyll's laboratory. Inside, they find the body of Hyde, wearing Jekyll's clothes and apparently dead by suicide. And this is how Jekyll solved to cease becoming Hyde.





3 Classify characters' actions and personality.

He was starved to death.	He locked himself into his laboratory.
He is an intelligent scientist.	He hasn't slept in 300 years.
He killed his wife.	He has no remorse about his evil actions.
He commits suicide.	He developed a potion to split personality.
He asks Virginia to go with him	He feels helpless and humiliated.
to the Garden of Death.	He murdered a man.

Dr. Jekyll and Mr. Hyde	Canterville Ghost

Outcomes

I can select and review narrative texts.

I can read narrative texts and understand general sense, main ideas, and details.

I can describe characters.

I can complete and write sentences based on characters' actions and features.



BLOCK 1 ASSESSMENT



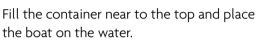
NAME:

DATE: GROUP:

MODULE 3

1 Number the instructions in order.







Now that the boat is on the water, dip the toothpick into the liquid detergent.

2

2 Match the instructions to the pictures.

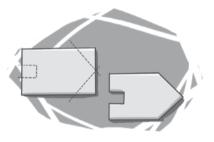
5



/ 04

__ / 05

Your boat should go quickly across the water.



Use the index card and your scissors to make a small boat.

First, place the three spoons in the bowl.
Take a very small portion of butter and put it on the top of spoons.

Once you have the butter on the spoons, place a bead on each portion of butter.

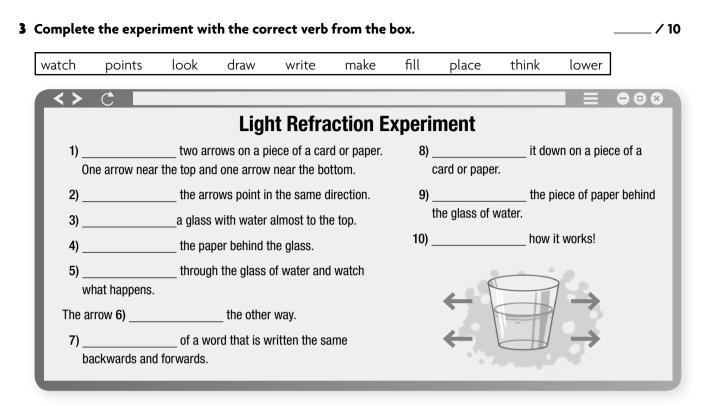
Now, slowly pour some hot water into the bowl.

Carefully observe what happens.



1

3



4 Complete the leaflet with words and expressions from the box.

/ 10 put create cut yarn tie cut out pipe cleaners attach experiment paint Instructions How to Make **1** First, your cardboard tube. Let it dry. a Rain-stick **2** Then, two circles from a large, paper grocery bag. Instrument **3** some fringe around the outside of the circle. one circle to the end of your cardboard tube using 4 a rubber band. **5** ______ with different ways to fill your rainsticks. **Materials 6** Once you're happy with the sound of your rainstick, a rubberband on the other paper circle to the opposite end. Cardboard tube Scissors • Paint **7** some different colored pieces of yarn to each end. Paint
A paper grocery bag
Beads, rice, or beans music and explore sound with your homemade 8 rainsticks!

